Kurita Water Industries Ltd.

Results Presentation for the Year Ended March 31, 2014

(Stock code: 6370)

May 2, 2014

Table of Contents

Kurita

Consolidated Financial Results for the Fiscal Year Ended March 31, 2014



||| Key Initiatives

Reference Material

I. Consolidated Financial Results for the Fiscal Year Ended March 31, 2014

- 1. Financial Highlights
- 2. Orders, Sales, Operating Income, and Operating Income Margin
- 3. Water Treatment Chemicals
- 4. Water Treatment Facilities (for the electronics industry)
- 5. Water Treatment Facilities (for general industries)
- 6. Financial Condition

(Billions of Yen)

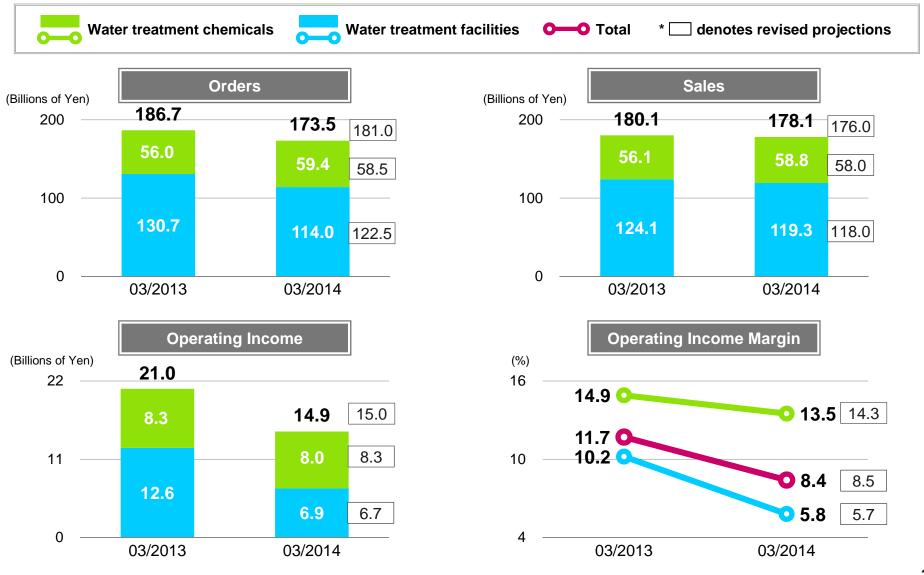
WKURITA

	Fiscal Year to March 2013 Actual	Fiscal Year to March 2014 Actual	Year-on-Year Change	Revised Projections	Initial Projections
Orders	186.7	173.5	- 7.1%	181.0	197.0
Net Sales	180.1	178.1	- 1.1%	176.0	191.0
Operating Income	21.0	14.9	- 29.1%	15.0	23.5
Ordinary Income	22.0	16.1	- 27.1%	15.8	24.0
Net Income	11.5	9.4	- 18.5%	9.0	14.0

1

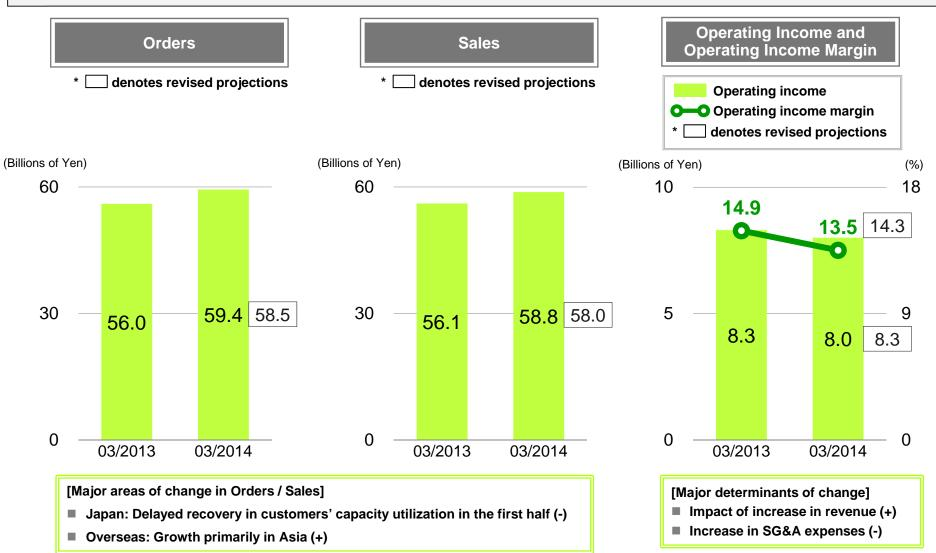
I. Consolidated Financial Results for the Fiscal Year Ended March 31, 2014

2. Orders, Sales, Operating Income, and Operating Income Margin



2

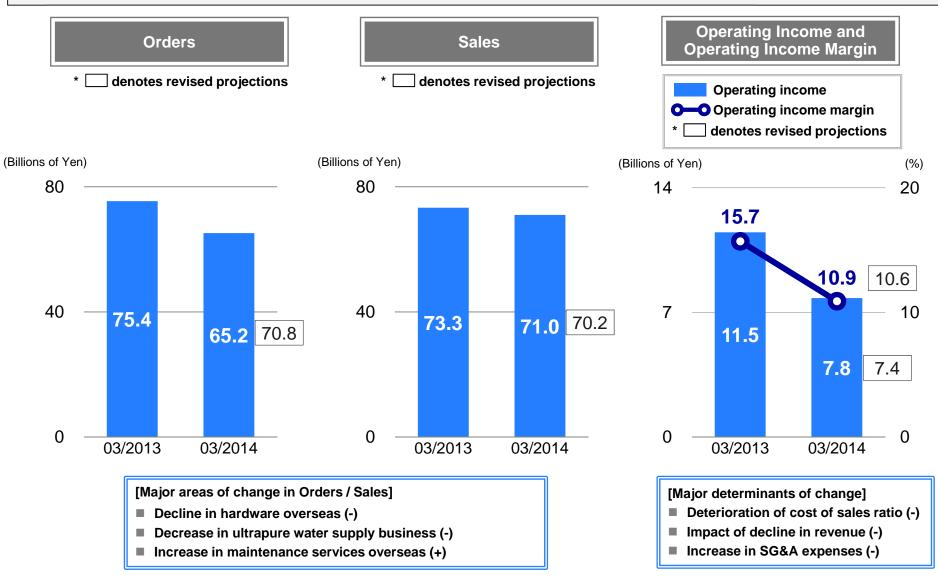
3. Water Treatment Chemicals



I. Consolidated Financial Results for the Fiscal Year Ended March 31, 2014

WKurita

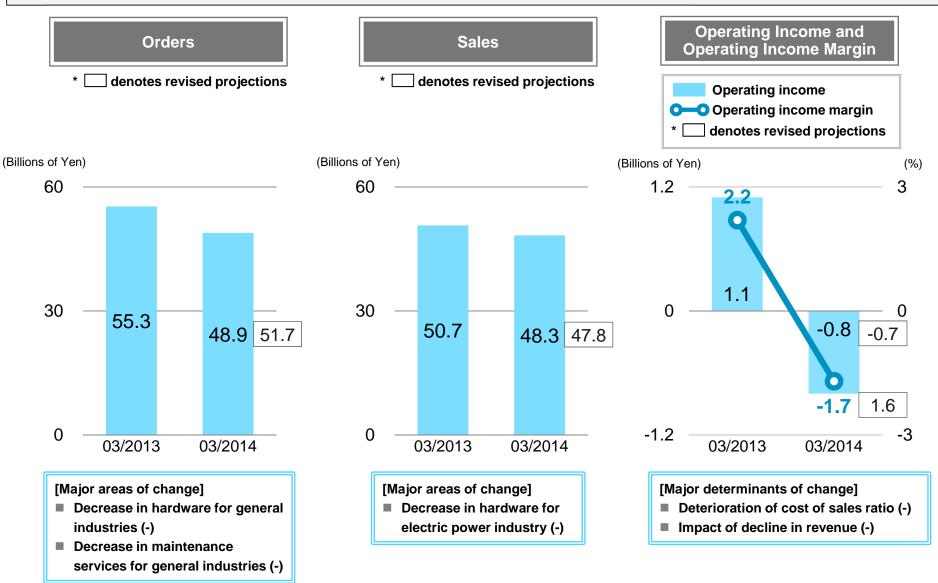
4. Water Treatment Facilities (for the electronics industry)



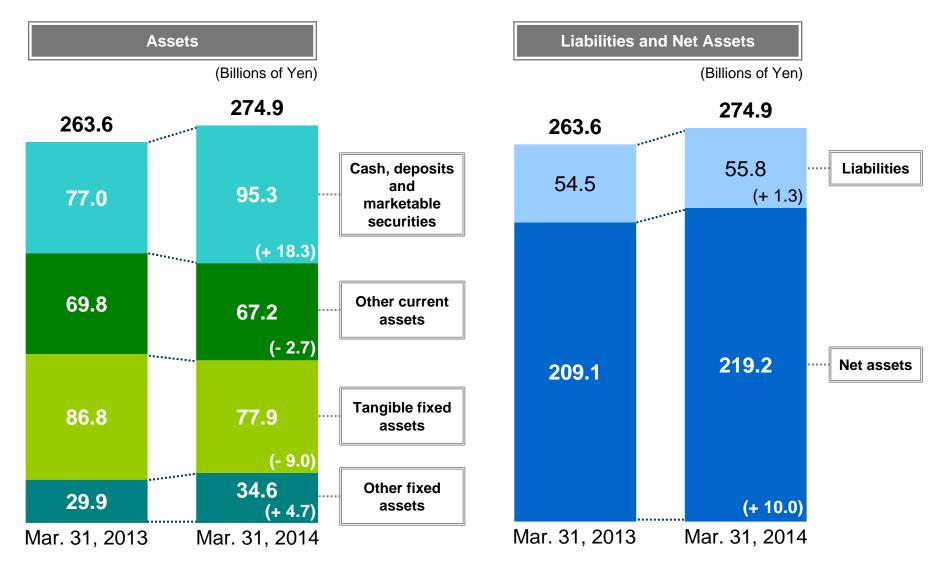
I. Consolidated Financial Results for the Fiscal Year Ended March 31, 2014

WKurita

5. Water Treatment Facilities (for general industries)



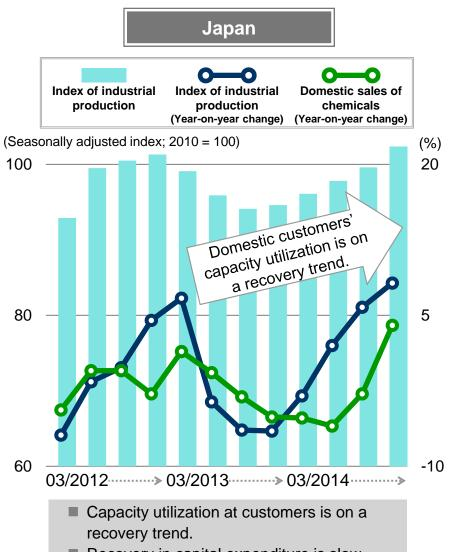
6. Financial Condition



- 1. Business Environment and Key Assumptions
- 2. Overview
- 3. Orders, Sales, Operating Income, and Operating Income Margin
- 4. Water Treatment Chemicals
- 5. Water Treatment Facilities (for the electronics industry)
- 6. Water Treatment Facilities (for general industries)
- 7. Service Business Revenue
- 8. Overseas Businesses (sales by region and business)
- 9. Ultrapure Water Supply Business
- **10.** Capital Expenditures, Depreciation, and R&D Expenses
- 11. Dividend Policy

WKurita

1. Business Environment and Key Assumptions



Recovery in capital expenditure is slow.

Overseas

Demand for water treatment for reuse of wastewater and other uses is increasing against a backdrop of water shortages and the tightening of regulations worldwide.

Capital expenditure in the electronics industry in East Asia varies depending on products and customers.

Despite concern over a slowdown in economic growth in Southeast Asia and other emerging economies, demand for energy and food will continue to increase due to rises in population, and the construction of auto parts, steel sheet, and chemical plants will continue as GDP grows.

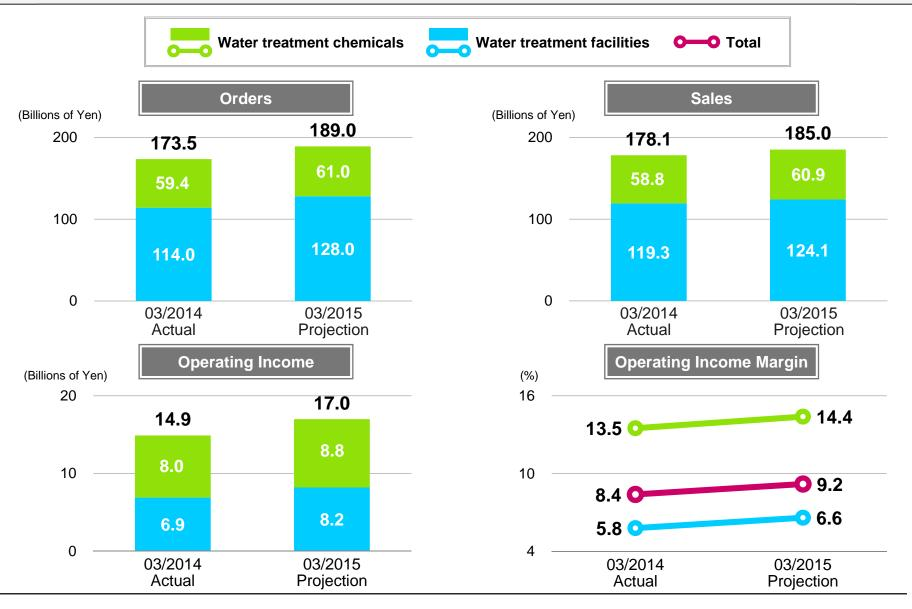
2. Overview

(Billions of Yen)

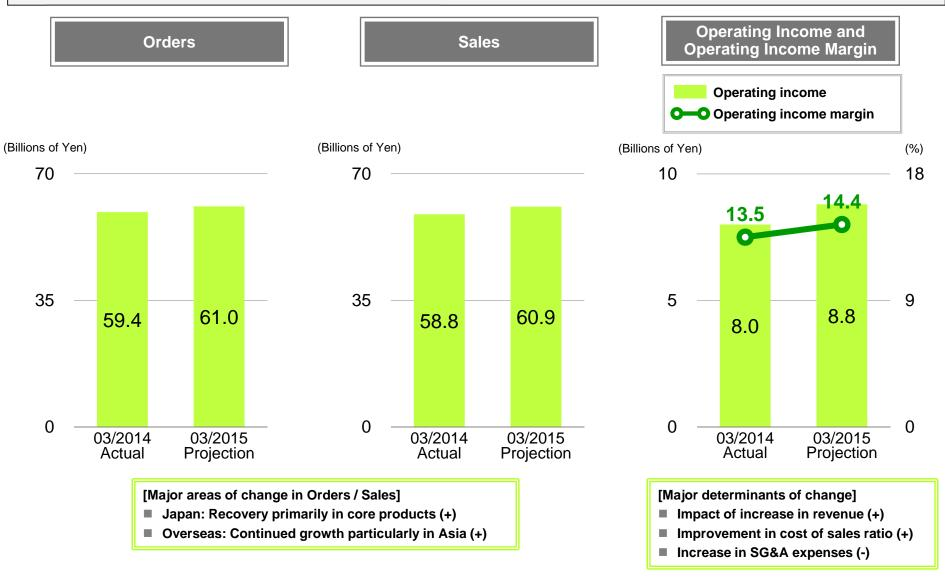
	Fiscal Year to March 2014 Actual	Fiscal Year to March 2015 Projection	Year-on-Year Change
Orders	173.5	189.0	+ 9.0%
Net Sales	178.1	185.0	+ 3.9%
Operating Income	14.9	17.0	+ 14.2%
Ordinary Income	16.1	17.8	+ 10.8%
Net Income	9.4	11.0	+ 17.6%

WKurita

3. Orders, Sales, Operating Income, and Operating Income Margin

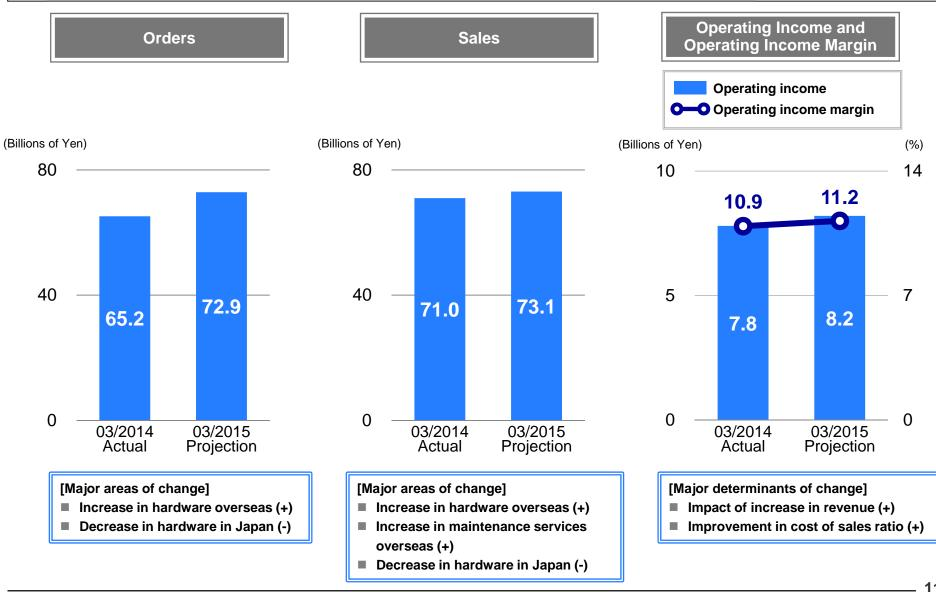


4. Water Treatment Chemicals



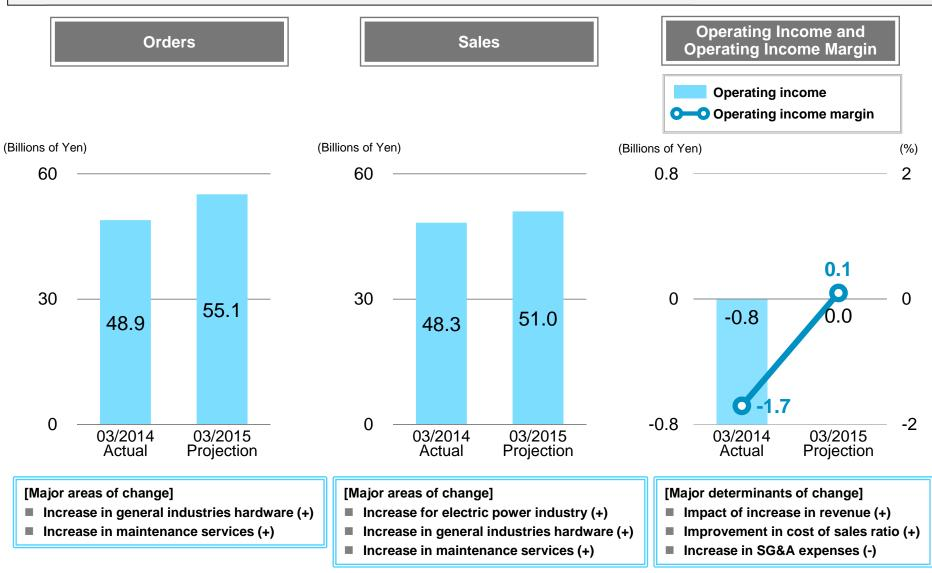
WKurita

5. Water Treatment Facilities (for the electronics industry)

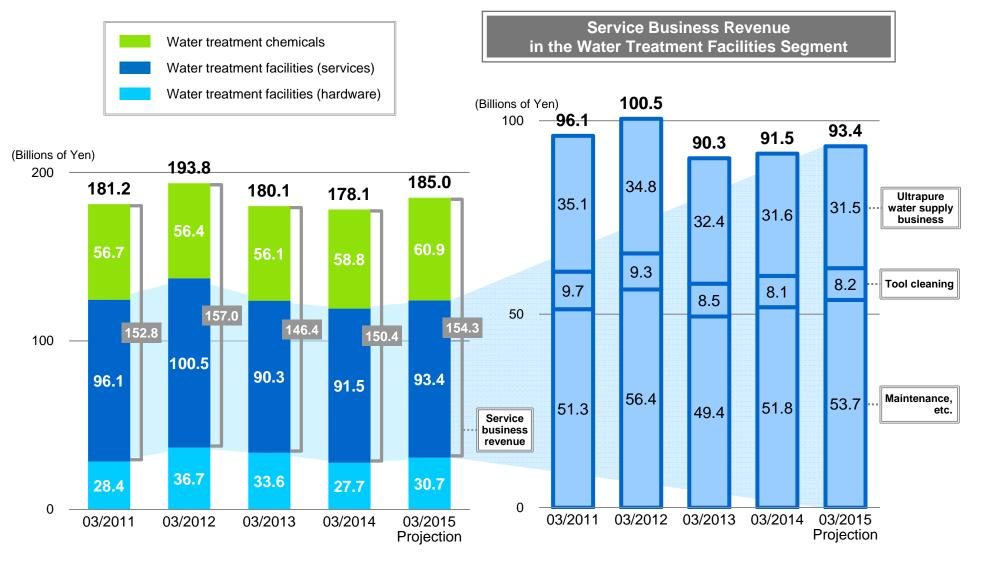


WKurita

6. Water Treatment Facilities (for general industries)

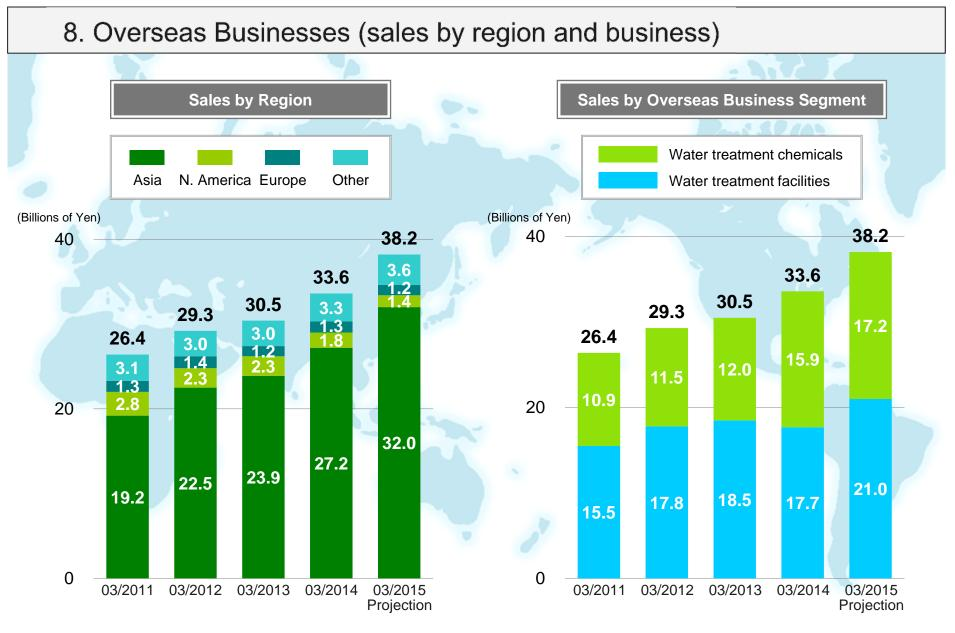


7. Service Business Revenue



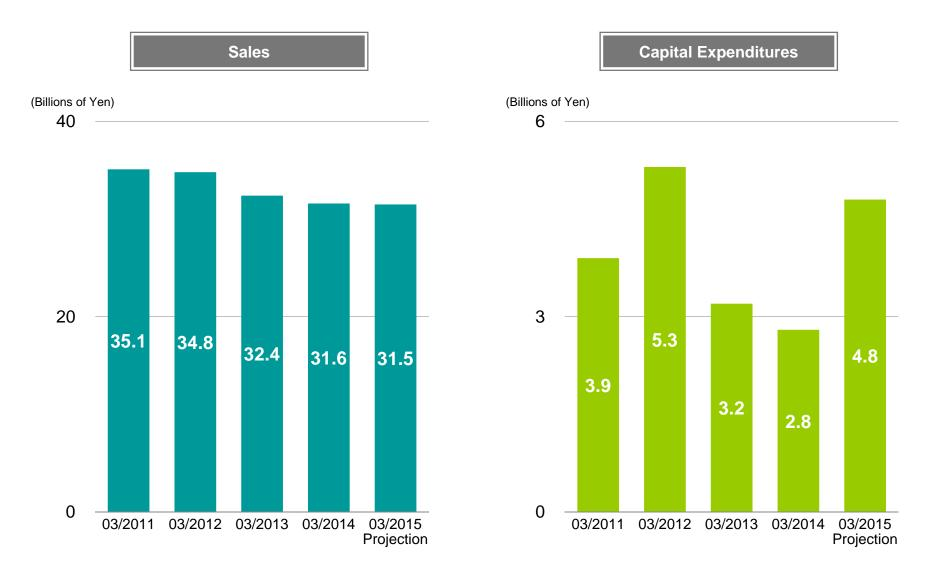
WKurita

WKurita

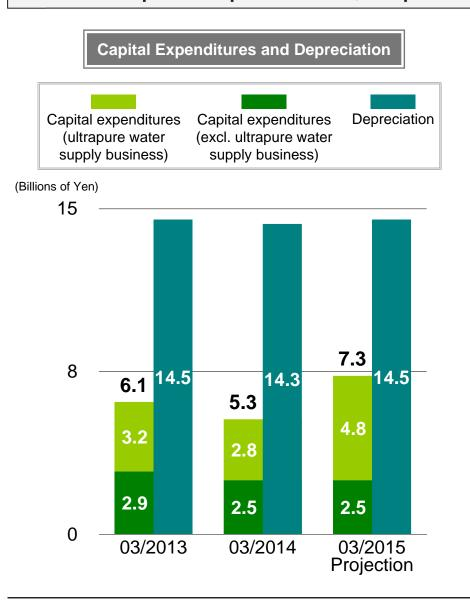


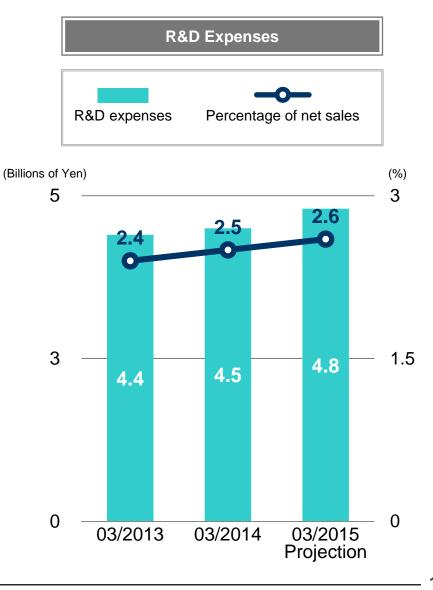
WKurita

9. Ultrapure Water Supply Business



10. Capital Expenditures, Depreciation, and R&D Expenses

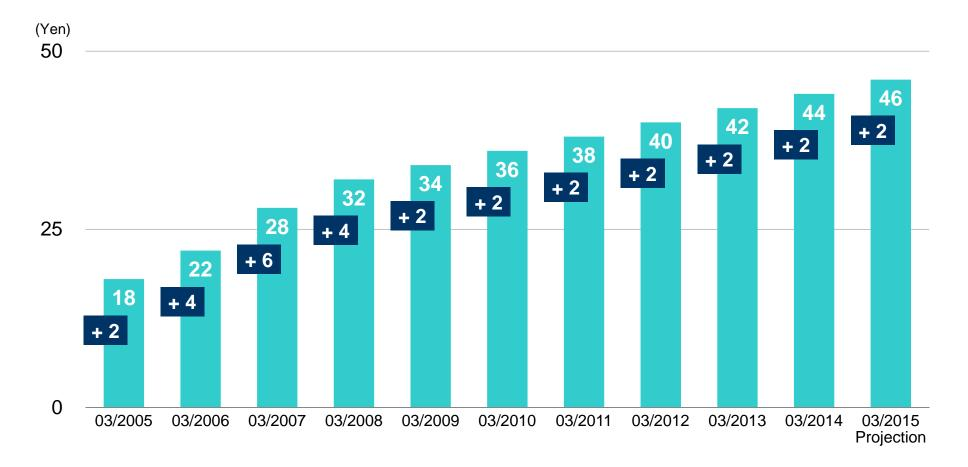




WKurita

WKurita

11. Dividend Policy



Basic Dividend Policy

Kurita's basic policy is to maintain stable dividends, and the company will work to increase dividends while giving due consideration to trends in results and investments in its businesses.

III. Key Initiatives

- 1. Direction of Management
- 2. Restore Earnings Power
- 3. Overseas Business Growth
- 4. Improve Capital Efficiency

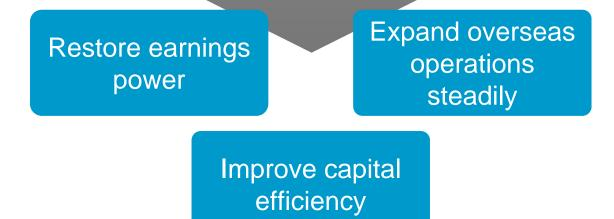
WKURITA

1. Direction of Management

Completion of the Medium-Term Management Plan, Take Action 2014 (TA-14)

Make Group-wide efforts

Enhance the quality of the solutions that we propose to customers





2. Restore Earnings Power

Initiative 1

Promoting cooperation between the sales division and production division

⇒ Lowering the cost of sales ratio at the time of receipt of orders and preventing the occurrence of additional costs

Initiative 2

Standardizing designs, expanding global sourcing, and building an optimum production system

⇒ Increasing cost competitiveness

Initiative 3 Enhancing the added value of

solutions to be proposed

⇒ Maintaining prices at the time of receipt of orders

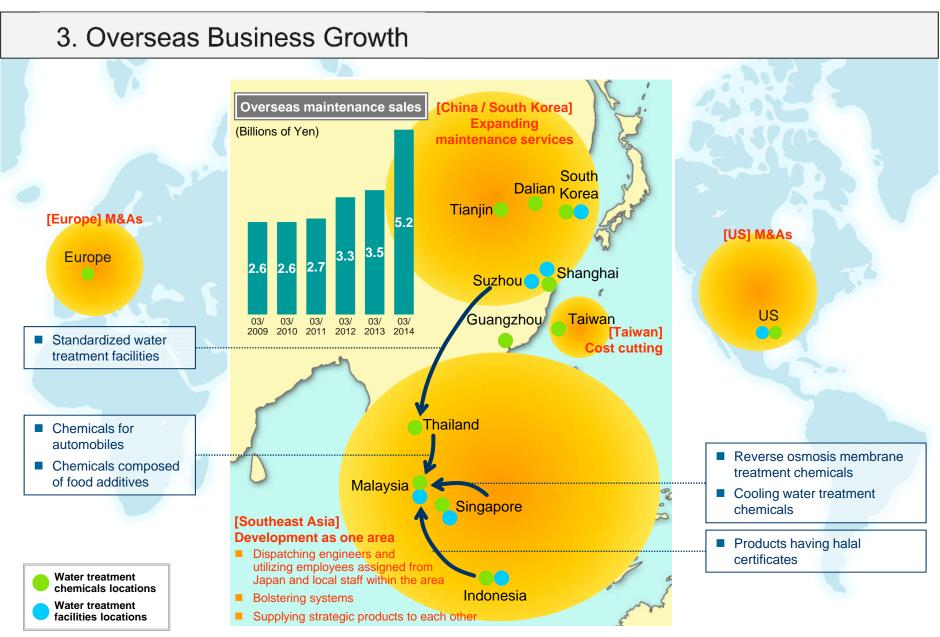
(Example) S.sensing

In the Water Treatment Chemicals business, we have started a water treatment management system for optimum real-time water treatment using sensing technologies.

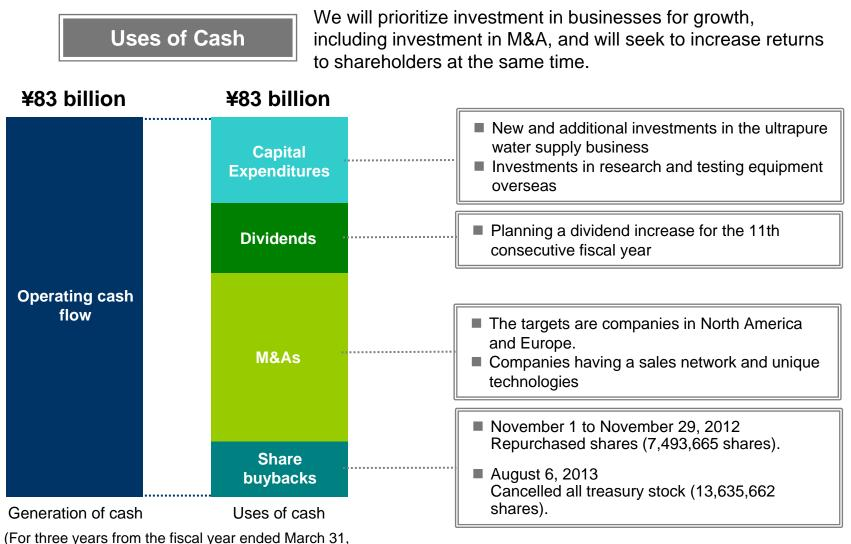


III. Key Initiatives

WKurita



4. Improve Capital Efficiency

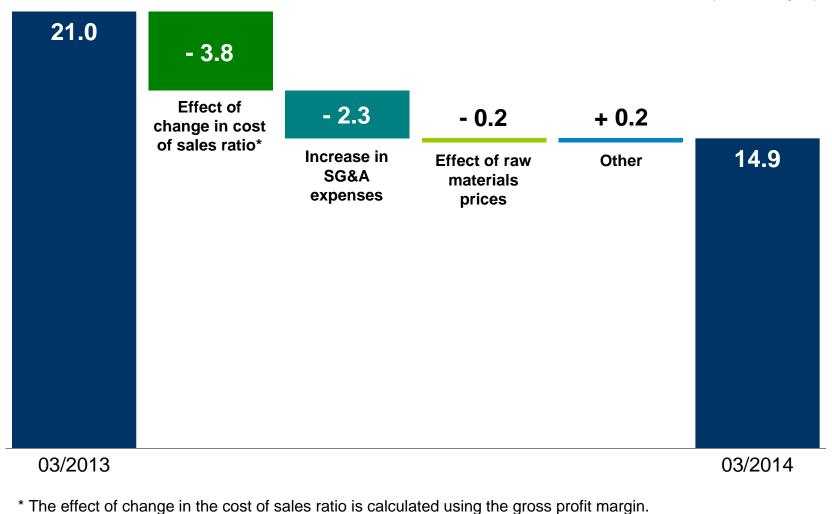


2013 to the fiscal year ending March 31, 2015 (forecast))

Reference Material

WKURITA

Analysis of Changes in Operating Income for the Fiscal Year Ended March 31, 2014



(Billions of yen)

____ 22

Kurita Water Industries Ltd.

URL http://ir.kurita.co.jp/

MAIL ir@kurita.co.jp

Forward-looking Statements

This presentation contains forward-looking statements, business plan projections, and judgments based on information available to management at the time of writing. Due to the existence of a variety of risk factors and uncertainties, actual results may differ from those specified or implied by these forward-looking statements and projections.